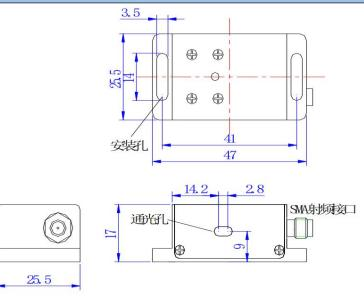



1550 nm space AOM series

Product Overview:	Acousto optic modulator is a kind of photoelectric product that uses the principle of acousto-optic interaction to modulate the laser intensity and shift the frequency. Its rate control and modulated light intensity far exceed the mechanical shutter. The wavelength range is from the ultraviolet region to the mid infrared region. The use of the recommended supporting driver can achieve the best performance and achieve more application options				
Performance characteristics:	Fast modulation speed High diffraction efficiency High temperature stability and reliability Small size				
Application area:	Lidar				
Ordering Information:	(This indicator is a typical optical wavelength indicator, and other wavelengths and frequencies can be selected)				
Parameter		Unit	SGT100-1550-1TA	SGT200-1550-0.2TA	
Wavelength		nm	1550 (Typical value)		
Polarization state of input light		-	arbitrarily		
Center frequency		MHz	100	200	
Diffraction efficiency		%	≥80	≥80	
Frequency shift bandwidth		MHz	30	50	

Optical aperture	mm	1	0.2	
Diffraction light separation angle	mrad	36.9	73.8	
Drive power	W	≤2		
Rise time of light pulse	ns/mm	160		
Damage threshold	W/mm2	10		
Static transmissivity	%	95		
Extinction ratio	-	- > 1000:1		
RF connector	-	SMA		
Input impedance	Ω	50		
VSWR	-	< 1.3 ; 1		
Cooling mode	-	Conduction cooling		
Material Science	-	Tellurium oxide		
Package - TA		A		

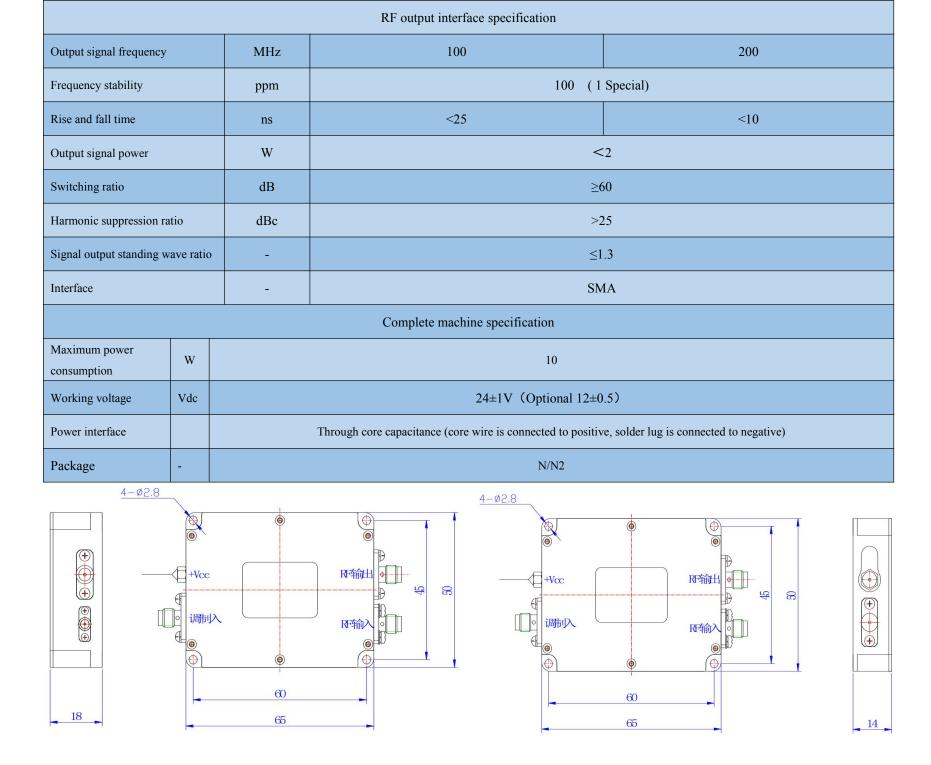


Package TA



Low-power N-type acoustooptic driver

Product Overview:	Product overview: acoustooptic driver is a RF driver that provides supporting functions for acoustooptic device products. It is applicable to acoustooptic modulator and frequency shifter products with driving power less than 3W. The RF signal generated by the driver is used to generate ultrasonic waves in the crystal of the acoustooptic device. The frequency and intensity of the RF signal applied will determine the degree to which the beam is modulated, deflected or tuned. The drive has good heat dissipation, and the use of matched drive will bring better temperature stability.					
Performance characteristics:	•Small size	• Fast response time • Low power consumption • High	temperature stability and reliability			
Supporting drive	-	Model (SGXXXX-33-N-ab) "X" - use "Y" for freque "XXX" - operating frequency "33" refers to RF outp "1" for power supply voltage 24V, "2" for power s modulation, and "A" f SGT100-33-N-1D SGT100-33-N-1A1 SGT100-33-N-1A5	out power; "N" indicates the package type; "A" - use supply voltage 12V; "b" - use "D" for digital TTL			
Specifications of modulation input interface						
Modulated signal input	-	Digital modulation (high level 3.3-5V; low level 0-0.2V@1k Ω) Analog modulation (A1: 0-1V@50 Ω) Analog modulation (A5: 0-5V@1k Ω)				
Interface	-	SMA				



Package N2 Package N2